


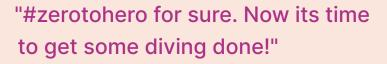
# **Figma**

**Course Guide** 

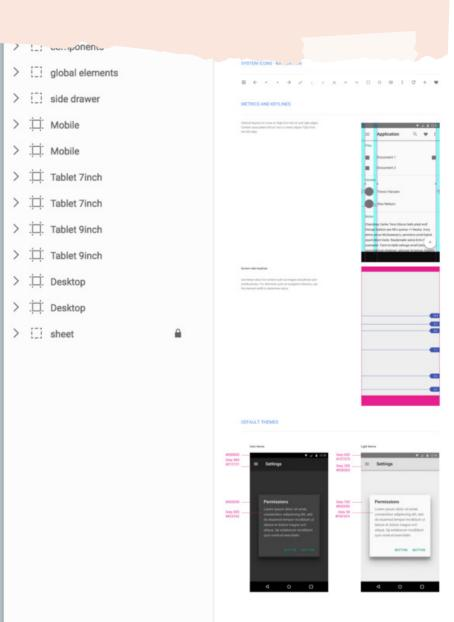



# Course overview

Total price	19,200 baht	
Duration	Total 12 hours	
Schedule	4 sessions of 3 hours in-person lesson OR 6 sessions of 2 hours online lesson	
Type of class	Group learning and in-person format	
Level	Beginners	
Language	English (Thai also available)	
Class size	Maximum 8 students	
Software	Figma	
Topics	Signing Up for Figma, Basics of the software, Creating Frames, Shapes, and exploring with Drawing Tools, Designing a Full Mobile Mockup, Designing the Mobile App UI, Creating reusable design components, Using constraints to create responsive designs, Turning mockup into an interactive prototype, Sharing & Exporting our designs, Working live with a team inside Figma, Designing a Simple Web Mockup	
How to apply	Email info@webcoursesbangkok.com to find out the next available course date.	



### Scott Edwards, Facebook





Mobile

# Design better with a proper design system.

The world of UX/UI design can feel large and overwhelming. Knowing a tool like Figma will make your journey as smooth as silk.

Understand UI design in detail from typography and colour palettes to buttons, animations, and imagery so you can create websites and apps that will appeal to users

Learn the ins and outs of Figma so you can be ahead of the curve and confidently create pixel perfect design for desktop and mobile Look at how to implement branding and design for a variety of industries including hotels, restaurants, small business and corporates so you feel prepared to take on your own clients

Work effectively in a team setting or with clients using Figma's live collaboration tools to setup and share projects and designs

Easily create UX/UI via a powerful platform STUDENT e: https://www.skoole 5 Figma

# Hands-on training so you feel comfortable in the world of UX/UI.

- Upgrade your UX and UI skills to work in the collaborative cloud. The perfect tool for real team work for an entire design systems.
- Learn how create stunning designs in real time with the most powerful and popular tool in the industry.
- Go deeper into the UX and UI workflow and how to prepare your designs to be worked on as a team, company, start-up and with developers.

We believe your success is our success



"Our instructors are industry experts who have a wide range of professional experience, and up-to-date knowledge of software and workplace practices.

Turn theory into knowledge as you learn to design and create engaging interfaces, user-centric interactions, customer journeys, apps and more. Our aim is to support your learning goals with handson industry training, career advice, and ongoing support and guidance.

Our classes are intentionally designed to be interactive and practical, so that you feel confident to share ideas as well as independently create your own designs. You will receive additional resources such as class projects, worksheets, and online help, so you always feel supported and encouraged as you learn.

Our courses are constantly reevaluated and developed to give students the most relevant, up-to-date knowledge and skills. We want you to feel confident and prepared to take your first steps in a new direction—both personally and professionally. "

# **Course outline**

Week 1		
Lesson	Theory	Practice
What is Figma?	Introduction to Figma and its interface.	Get use to the Figma interface, where to find figma. Learn the difference between the browser app and the desktop app.
Star afresh	Working on a new project	Know how to create a new project, imprt sketches and work with templates.

Week 2			
Lesson	Theory	Practice	
Add and edit	Figma tools box.	Learn how to work with frame and shapes. Know how to use each tools to your advantage.	
Finishing as prototype	Create prototype, share and export.	Learn the last step of prototyping and exporting your project as it ready to launch.	

# Our teaching philosophy

We want you to feel confident and prepared to take your first steps in a new direction—both personally and professionally.

Personalised learning system	We design our courses using the 4MAT Model, which approaches learning in a holistic way combining the left-brain and right-brain, so you will learn topics and skills in a unique way that enables you to use them in the real-world with confidence.
Practical	We show you how to use industry-specific tools and programs, so you get lots and lots of practice and feel confident to use them independently.
Real-world applications	Our industry expert instructors are with you every step of the way, providing guidance through problem-solving and sharing valuable real world experiences.
Friendly	Our industry expert instructors create a relaxed and friendly atmosphere, so you feel comfortable, have fun, and enjoy participating.

## Here's what you'll be able to do after the course\*11



# Desktop and mobile design

"Feel confident to use the tool independently to create captivating designs for desktop and mobile application



# Work professionally

Know how to work with client content and design; prototype, share and comment.



# Implement branding

Know branding concepts for different kinds of businesses and implement it on your own or a client project.

# **Payment**

### Early bird 10% off

Book and pay 30 days in advance and save 10% off your total

### Refer a friend

Invite your friends and receive a 500 baht discount per referral - or, book as a group and receive special pricing!

## **Payment terms**

Total price 19,200 baht

50% deposit to confirm your place and 50% on the first day of the course.

## **Payment options**

- PayPal
- Credit Card (+3% charges)
- Bank transfer
- Monthly installments (with 0% interest)
- Omise (+3.56 % Chares)

### **Account details**

Bank: Kasikorn Bank

Name: Web Consulting Bangkok Co.,Ltd.

Branch: Sukhumvit 21

**Account number:** 611-2-04400-9

**SWIFT:** KASITHBK

## **Company details**

Address: Web Consulting Bangkok

Co., Ltd (Branch 1)

1028/5 1st Floor, Pongamorn Building,

10120 Bangvkok, Thailand **Phone:** +(66) 2-6798607, **Direct:** +(66) 95 641 9445

**Note:** Please make sure you send in your payment reciept. This helps us confirm your payment has been sent. Note that we are not responsible for any transactions fees.

# Our graduates go on to have successful careers in web and tech.





We have full time accredited courses by the

# **Ministry of Education Thailand**



in graphic design, web design, web development, photography, videography & online marketing

We look forward to adding you to this number



**Graduates** 





100+

Privately trained companies

300,000+

**Hours** 

of learning delivered



Web Courses Bangkok is located in the heart of Bangkok's business district and easily accessible by public transport. We're a few steps from MRT Lumpini station (take exit 1, turn right and follow the signs) and the city's bustling riverfront and Chinatown are just a 10-15 minute taxi ride from our academy.

Phone: 02-6798607, 02-6798621

Email: info@webcoursesbangkok.com

**Address:** 1028/5 1st Floor, Pongamorn Building, 10120 Bangkok, Thailand

(f) (ii) (iii) (iii) (iii) (iii)

Webcoursesbangkok.com

